







PLUS PRODUCT



SCREWS
Hidden and included Screws and fasteners



ARCHED ROOF the arched shaped roof allows minimum height overall dimensions and enhances the structure design



The integrated LED spotlights ensure an illumination with reflected light: external, internal



CLOUSURE
Possibility of side closures with vertical drop drown screens, sliding glass doors



AUTOMATION wind, rain and temperature sensors, together with cutting-edge automatio

ISOLA 2A

















Solar shading, freestanding or roof mounted, in aluminium with folding curtain.

The sheet - which is taut when fully open - is fixed on arched cross beams and scrolls horizontally on guide-mounted trolleys operated by the tubular motors.

The maximum dimensions allowed are 550x1000 with 300 cm. high pillars. 55 mq coverage area.

The profiles are made of EN AW-6060 extruded aluminium alloy (including the 5.5 x 10 cm guides and 12 x 12 cm columns).

Each module is motorised separately.

It can be mounted as a non-self-supporting structure (models A or T) using steel brackets and hardware. The painting of the interested parties is carried out with epoxy powders based on polyester resin.

The standard colors are RAL 9010 White, RAL 1013 Off-white, RAL 7016 Iron, rough Carbon and rough

Opatex Flat are the fabrics available as standard.

Additional options include other RAL colors and KE fabbric in the samples.

Furthermore, options are provided to insert LED strips on the internal perimeter of the gutter and calendered arches, in addition to brightness sensors and anemometers, with the option of remotely managing the awning via connection devices upon request.

Possibility of installing lateral closures and sliding glass.

Possible addition of foot with drain and internal corrugated pipe for water drainage.

Wind resistance guaranteed up to class 6 (EN 13561:2015).

GTOT solar shading class (EN 14501:2006) assigned to the fabric.

Product certified with CE marking according to EN 13561:2015

OPTIONAL

LIGHT

VERTIKA

GLASS DOORS

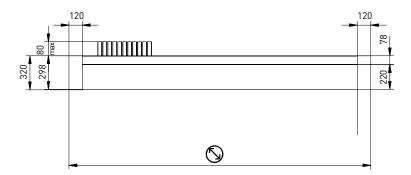




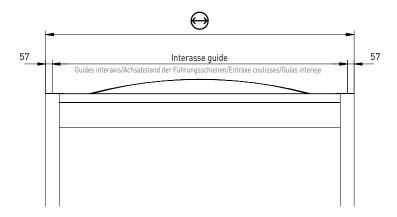


TECHNICAL INFORMATION

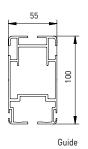
General technical plan

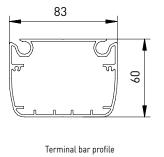


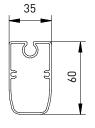
Guides interaxis width



Profiles dimensions





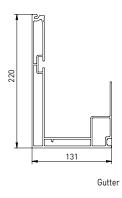


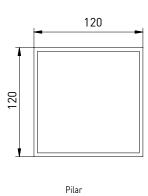
Fabric carrying Crossbar



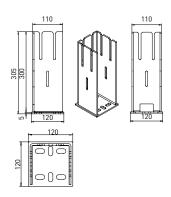
TECHNICAL INFORMATION

Girder section

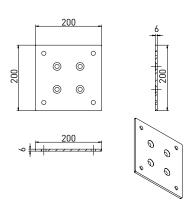




GENNIUS ground connection



Ground connection

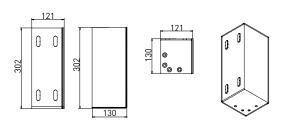


OPTIONAL



Foot kit with corrugated

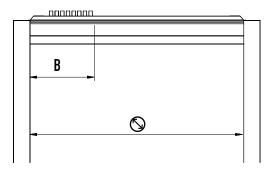
Wall installation





TECHNICAL INFORMATION

Cloth dimensions



Indicative values of the fabric encumbrance and the number of the fabric carrying crossbar profiles.


Traverse movement

	B cm	N
250	59	7
300	66	8
350	72	9
400	78	10
450	90	12
750	132	13
500	96	14
800	138	15
550	102	17
850	150	18
600	108	19
900	156	20
650	120	22
950	162	23
700	126	24
1000	180	25

Crossbar profile numbers (terminals included). Maximum interaxis fabric carrying cross bar profiles measure cm 40.



WIND CERTIFICATION



WIND RESISTANCE

The wind resistance οf exterior shade system characterized by its ability loads to support defined by simulating wind with positive or negative pressure. In order to define a correlation between the wind resistance class according to the classes defined by the technical standard EN 13561 and the wind speed expressed in Km / h, a comparative table with the Beaufort scale is used. The Beaufort Scale classifies winds according to the speed at which they blow. Wind speed is measured in kilometers per hour (km / h) or in nodes using a measuring instrument, called anemometer, at a height of about 10 meters above the ground.

	TERMINE DESCRITTIVO	VELOCITA' VENTO km/h	VELOCITA' VENTO km/h	VELOCITA' VENTO Nodi	EFFETTI DEL VENTO SULLA TERRA	EN 13561
4	Vento moderato	5,5 - 7,9	20 - 28	11 - 16	Si sollevano polvere e pezzi di carta; si muovono i rami piccoli degli alberi.	Classe 1
5	Vento teso	8,0 - 10,7	29 - 38	17 - 21	Gli arbusti con foglie iniziano a ondeggiare; le acque interne s'increspano.	Classe 2
6	Vento fresco	10,8 - 13,8	39 - 49	22 - 27	Si muovono anche i rami grossi; gli ombrelli si usano con difficoltà.	Classe 3
7	Vento forte	13,9 - 17,1	50 - 61	28 - 33	Gli alberi iniziano a ondeggiare; si cammina con difficoltà contro vento.	Classe 4
8	Burrasca	17,2 - 20,7	62 - 74	34 - 40	Si staccano rami dagli alberi; generalmente è impossibile camminare contro vento.	Classe 5
9	Burrasca forte	20,8 - 24,4	75 - 88	41-47	Possono verificarsi leggeri danni strutturali agli edifici (caduta di tegole o di coperchi dei camini).	Classe 6

Pleasenote: inwind above the maximum class rating, it is necessary to retract the fabric or move blades to upright. For the evaluation of wind resistance of the perimeter closures (Vertika, Vertika Prime, Line glass) refer to the performance declarations of the products themselves. The opening and closing of the screens can be controlled by installing sensors (sun, wind, rain). These aids do not replace the need for visual monitoring and taking manual action to make the awning safe when winds or loads exceed the product's limits. Therefore, the safety of the product is not guaranteed by the use of sensors.

cm	⊖ 250	300	350	400	450	500	550
S 250	9	8	8	8	7	7	7
300	9	8	8	8	7	7	7
350	9	8	8	8	7	7	7
400	9	8	8	8	7	7	7
450	9	8	8	8	7	7	7
500	9	8	8	8	7	7	7
550	9	8	8	8	7	7	7
600	9	8	8	8	7	7	7
650	9	8	8	8	7	7	7
700	9	8	8	8	7	7	7
750	9	8	8	8	7	7	7
800	9	8	8	8	7	7	7
850	9	8	8	8	7	7	7
900	9	8	8	8	7	7	7
950	9	8	8	8	7	7	7
1000	9	8	8	8	7	7	7



SURFACE FINISHING



The KE painting process includes high quality standards, with an 8-stage pre-treatment that includes degreasing, deoxidation, and protective treatments before painting. Thanks to this last phase, components and profiles are further guaranteed against particularly severe environmental situations. At the end of the process the profiles and components are painted with polyester resin-based epoxy powders. Treated components are periodically tested in salt spray according to IS0 9227 standard to confirm conformity and constistency of the The European ΕN 2015 product standard 13561: defines corrosion resistance up the product according classes of the metal parts that make to the table below. Tests performed on the painted components and profiles allow us to classify the product in the maximum class achievable according to EN 13561: 2015, C2 / 4 (48 h - internal components, 240 h - external components).

Equipped with the most modern process control systems including continuous monitoring in which the working parameters are recorded and corrected every 2 minutes, the new painting process guarantees the high quality characteristics of the product while minimizing the risk of environmental pollution. This born the desire always keep with technology is а choice from to up while guaranteeing and operator safety low environmental impact. Thanks nanotechnologies, the implemented coating constitutes excellent to an base for excellent adhesion resisting corrosion. anchoring paints, ensuring and The plant in which a luminum or galvanized steel products with a length of up to 7 meters can be treated, includes 7 treatment and 100 meters are producted by the contract of the plant in which all minimum or galvanized steel products with a length of up to 7 meters can be treated, includes 7 treatment and 100 meters are producted by the plant in which all minimum or galvanized steel products with a length of up to 7 meters can be treated, includes 7 treatment and 100 meters are producted by the plant in which all minimum or galvanized steel products with a length of up to 7 meters can be treated, includes 7 treatment and 100 meters are producted by the plant in the plantanks, 1 double compartment drying oven, 1 polymerization oven and 1 purification plant for waste water treatment. The real focus of the plant, however, is the two powder coating booths, each with 4 stations for manual retouching. The booths allow greater production continuity, thanks to a drastic reduction in required stops for color changes.

CORROSION RESISTANCE

Classes	1	2	3	4
Internal components	24	48		
External components		48	96	240



COLOURS



When working with color, we know that our whole world is defined by light. And color is nothing more than a breakdown of light. Objects reflect back to our eyes only the color that defines it. This is why it is so important to recognize the close link between color and matter. For this project, there are three keywords that guide the research: Words, Places, Matters. WORDS: Naming colors is important to make them familiar and easily recognizable. places PLACES: Places define colors. Recognizing different of types point defining is starting for and suggesting color combinations. а MATERIALS: Objects do not exist in isolation, but rather match the environment around them: analyzing the materials that make up the environment itself helps us to make decisions; to decide, for example, if the character of a place is false or if instead it is genuinely artistic.

COLOURS RAL



Ral standard (without supplement)



ENERGY SAVING _ G TOT



There increasing demand for high-performance buildings have very low consumption and use energy derived from renewable energy sources. In particular, the limitation of solar heat gain is one of the most important aspects of summer thermal comfort. Solar shading plays an essential role in this concept. The gtot value determines the ability of the solar shield to maintain, in an environment directly exposed to solar radiation, a more comfortable temperature than that which would occur with the presence of glass alone. total The solar heat gains are directly proportional to the transmittance solar energy gtot, a value that depends on the glazing and external shielding. The European product standard EN 13561: 2015 and the EN 14501 standard identify 5 energy performance classes as shown in the table below.

Effect of GTOT on thermal comfort								
Gtot value	alue >= 0,50 >= 0,35 e < >= 0,15 e < >= 0,10 e <0,15 < < 0,10							
Class	0	1	2	3	4			
	very mild effect	Mild effect	Moderate effect	good effect	very good effect			

Each KE product has a Gtot value according to the shading fabric / profiles used. For details, refer to the information provided with the technical data sheet of the fabric and the CE label.



OPTIONAL_LINE GLASS



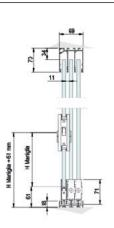
Sliding windows with frameless doors. Lower track only 18 mm high. Easy installation with left or right hand opening. Side or central closure. Packaging with aligned windows. Height adjustment up to 8 mm for each single door. Removable for easy cleaning. Closure with self-locking and / or lock. Waterproofing is not guaranteed during heavy rain or rain with wind.

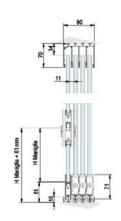
Technical Details

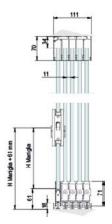


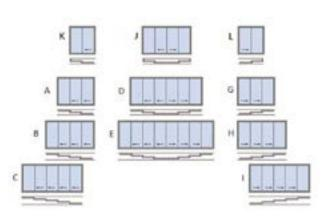














OPTIONAL_VERTIKA



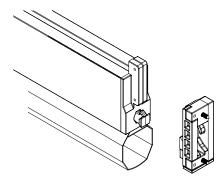
Vertika is a vertical closure that provides protection from sun and rain. It can be equipped with WIND BLOCK, a locking tensioning system for the fabric. With Vertika you can use blackout and filtering fabrics to better manage solar radiation.

• AVAILABLE:

110 GPR 110 GPZ 130 GPR 130 GPZ



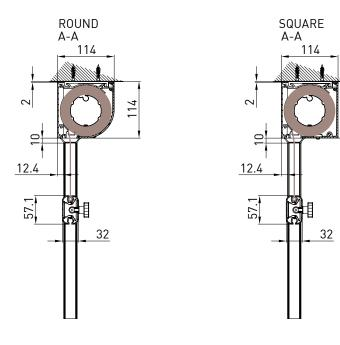
Technical Details

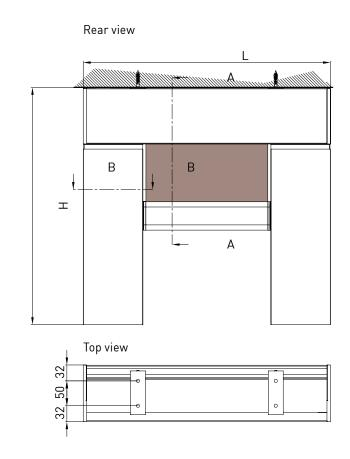


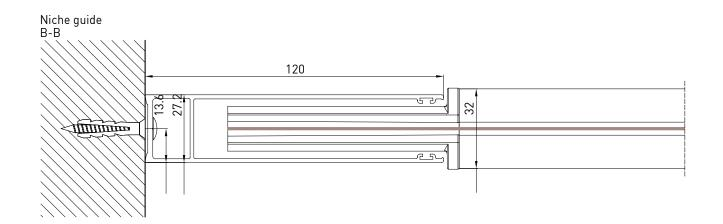
WIND BLOCK: Front bar Interlock device to be used on 100 and 130 Screeny GPZ guide, GPZ I and Gpz Unica. In wind, front bar stays locked in the low position and fabric is steadily tightened when the awning is opened completely.



VERTIKA_110 GPR

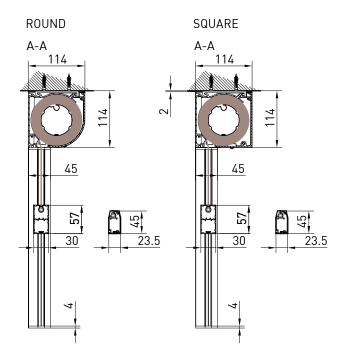


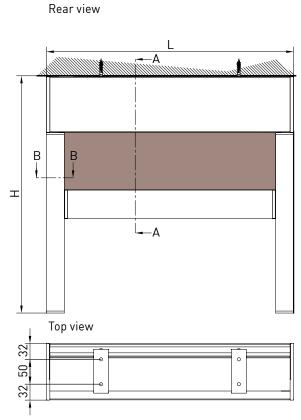






VERTIKA_110 GPZ



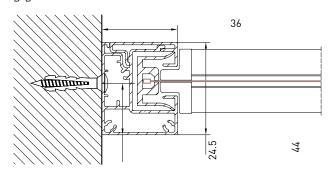


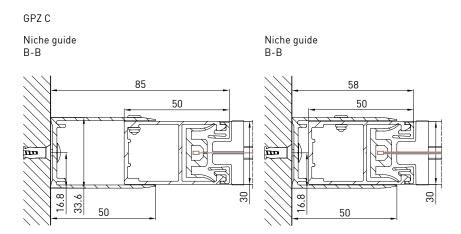
RONIDG - A-A Top view

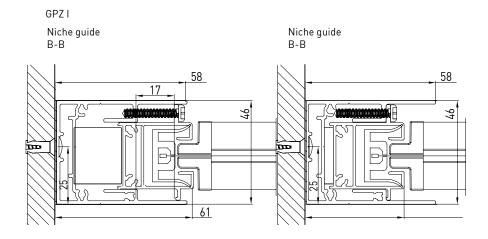


VERTIKA_110 GPZ

Niche guide B-B

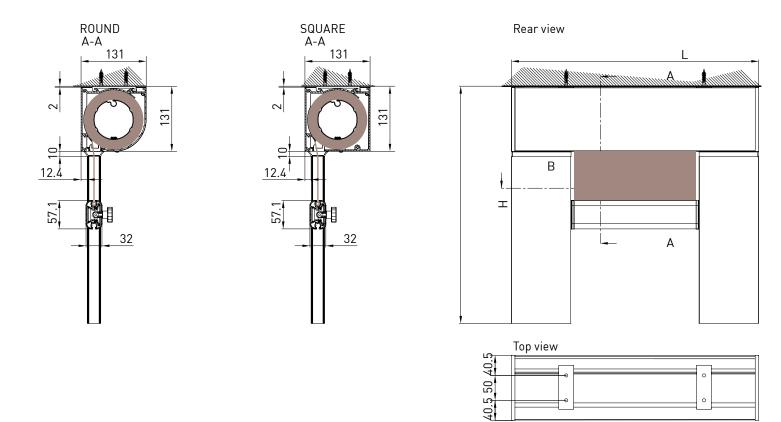


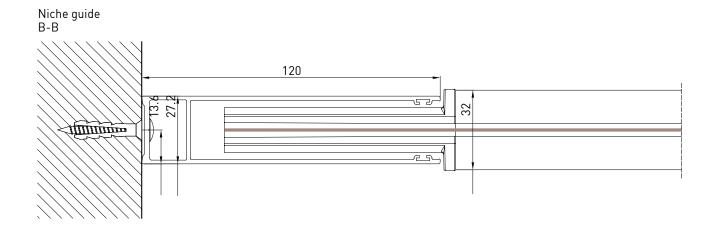






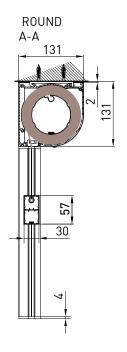
VERTIKA_130 GPR

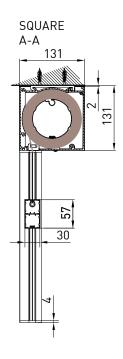


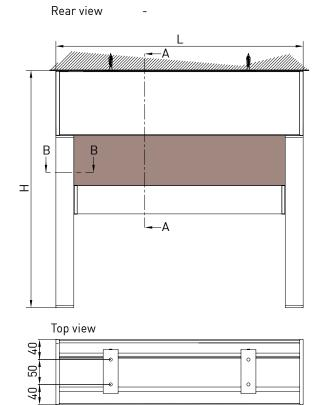




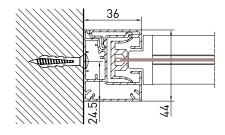
VERTIKA_130 GPZ

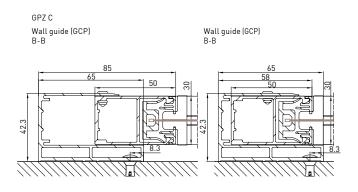


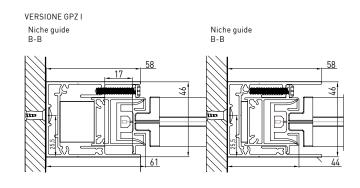




Niche guide B-B









OPTIONAL SIDE CLOSURES $_$ DOORS AND CURTAINS




The doors have been designed to provide protection from water and wind. They are made from extruded aluminum alloy profiles (EN-AW 6060-T6) and 4 + 4 pvd 0.76 safety and shatterproof laminated glass in accordance with UNI 7697 2014. Doors are available in either one or two door versions.

The interior of the structure can be enhanced with decorative curtains. That extra romantic touch which will surely be appreciated by anyone looking for a little privacy or who want "a room all to themselves".



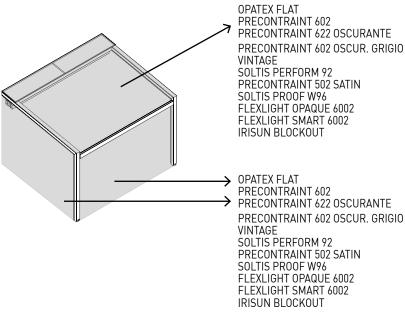
FABRICS





Thermal comfort blends perfectly with beautiful style thanks to the more than 500 high performance fabrics available. A wide variety of colors, styles and solar shading factors allow for a system that meets your specific needs. All fabrics are CE Certified according to the EN 13561 and EN 14501 technical standards.

N.B. See the Fabric Guide for further fabric specifications.



Standard

OPATEX FLAT

Optional

PRECONTRAINT 602
PRECONTRAINT 622 OSCURANTE
PRECONTRAINT 602 OSCUR. GRIGIO
VINTAGE
SOLTIS PERFORM 92
PRECONTRAINT 502 SATIN
SOLTIS PROOF W96
FLEXLIGHT OPAQUE 6002
FLEXLIGHT SMART 6002
IRISUN BLOCKOUT

Codice identificazione prodotto: GENNIUS ISOLA 2 A

Uso previsto del prodotto da costruzione, conformemente a UNI EN 13561:2015 - EN 1932:2013: Tende per uso esterno

Nome e indirizzo del fabbricante: KE PROTEZIONI SOLARI S.r.I. Via Calnova, 160/a 30020 NOVENTA DI PIAVE (VE) -ITALY

Sistema di valutazione e verifica della costanza della prestazione del prodotto da costruzione: Sistema 4

Specifica armonizzata: UNI EN 13561-2015 - UNI EN 1932-2013

Classificazione secondo Prospetto 1 - § 4.1 UNI EN 13561:2015:

Classi di resistenza al vento	0	1	2	3	4	5	6
Pressione nominale del vento pu (N/m²)	<40	40.	70	110	170	270	400
Pressione di sicurezza del vento ps (N/m²)	<48	48	84	132	204	234	480

Velocità massima del vento al di sopra della quale la tenda deve essere ritratta:

Classi di resistenza al vento	0	1	2	3	4	5	6
Velocità del vento (km/h)	<25	25	35	45	55	65	80

Prestazione dichiarata:

	9 1	Larghezza (cm)									
		250	300	350	400	450	500	550			
\neg	250	6	5	5	5	4	4	- 4			
-[300	6	5	5	5	4	4	4			
	350	6	5	. 5	5	4	4	- 4			
8	400	6	. 5	5	5	4	4	- 4			
Sporgenza (cm)	450	6	5	5	5	4	4.	- 4			
8	500	6	5.	5	5	4	4	- 4			
00	550	6	5	5	5	4	4	- 4			
	600	6	5	5	5	4	4	- 4			
	650	6	5	5	. 5	- 4	4	- 4			
	700	6	5	5	5	4	4	- 4			

		Cargheons (cm)								
		250	300	350	400	450	500	550		
	750	6	1.6	- 5	- 1	4	- 4	- 4		
8	800	6	3.8	- 5		- 4	4	- 4		
8	850	. 6		. 1	- 5	- 4	- 4	- 4		
ŝ.	900	- 4	3-	- 3	3		- 4	. 4		
3	950	. 8	- 5	. 5	3	4	- 4	- 4		
	1000	6	- 5		- 3	4	- 4	4		

		Larghessa (cm)									
		250	300	350	400	450	500	550			
_	250		5		- 1	- 1	4	- 4			
- [300		3-:		- 5	4	- 4	. #			
	350	6	5-	5	1	4	4				
国	400		5	. 3	3	- 4	4				
8	450	6	3.	1.	30	4.	4.	- 4			
퉲	500		5	5	1.	4.	4	4			
\$[550	. 6	5.		5	4.	4	. 4			
ା	600	- 6	5	5	5	4.	4				
-[650	6	5.	1.	5	4	4	- 4			
- [700	6.	5	15	. 5	4	4	- 4			

_					Leighton (cm)			
_		250	300	250	400	450	500	550
	750	- 1	- 1	-1	. 5		4.	- 4
E E	800	4	3	3	. 5	- 4	.4	
	810	- 5	3	3.	- 5	4	- 4	- 4
ă	900	- 6	. 5			4	- 4	. 4
8	950	16	- 5	5		- 4		.4
5	1000	8	5	- 5	- 5	4	- 4	4

Traumitianza totale di energia solare g_{ini}: valore come riportato in eschetta CE.

La prestazione dei prodotti sopra indicati sono conformi all'imisene delle prestazioni doficarate.

Si rilaccia la presente dichiaracione di prestazione cotto la responsabilità esclusiva del fajitricarea aggra indentificato.

Noventa di Plane, 02 Gennelo 2017



OPTIONAL_LIGHT



Lighting plays a very important role in allowing our pergolas to be used at any time of day. KE uses LED lights, perfectly integrated into the profiles of the structures. LED technology allows for low energy consumption, multiple applications and changes to light color and intensity using a simple remote control.

N.B.

See the Fabric Guide for further fabric specifications.

DATI_TECNICI:

STRIP LED					
Watt	10W				
volt	24V				
flow	830lm				
Color temperature	3400 K				
LED/m	98 led/m				





CERTIFICATION



ENJOY THE OUTDOORS

EN ISO 9001

KE has adopted a Quality Management System compliant with EN ISO 9001 requirements in order to maintain and increase quality and meet the highest customer expectations. This continuous improvement, through the control of all processes and careful evaluation of risks and opportunities, engages the entire organization in the development of systems to ensure the safety and reliability of the product and in the search for innovative solutions and technologies.

OHSAS 18001

KE has activated a Safety Management System as an integral part of its work organization, committing itself to organizing the entire structure in order to pursue the objectives of continuous improvement in terms of safety and health protection. Training, knowledge and compliance with current legislation on health and safety at work, cooperation and collaboration and preventive activities are actively pursued in order to minimize the prossibility of non-compliance.

EN ISO 14001

KE is ISO 14001 certified for environmental management and strives to be an example of respect for environmental resources and for the continuous improvement of its environmental management system. It is committed to continuous improvement and pollution prevention in compliance with applicable laws, regulations and standards; systematically detects any environmental impact of manufacturing processes, promotes the culture of recovery and recycling in the company and in the related production chain.

CE MARK EN 13561

The CE marking of outdoor awnings is a signal to the Consumer that the product can be sold freely in the EU single market, as it complies with Community provisions which recognize safety as the priority of every product that has this agreed upon reference standard. Verification of wind resistance capacity and the clear indication of the ability of the awning to contribute to the energy savings of the building (Gtot), are some of the commitments that the manufacturer makes to a product that has earned the CE marking. The name of the manufacturer, the reference standard (in our case EN 13561) accompany a product that is properly adapted to European indications.

CE MARK EN 1090-1


KE extended the CE marking in 2015 to stationary awnings, which are among the aluminum structural components covered by the international standard EN 1090-1. This marking reflects our use of rigorous structural design and manufacturing with qualified processes, adequate industrial resources and qualified personnel.

VIRTUAL SHOW ROOM

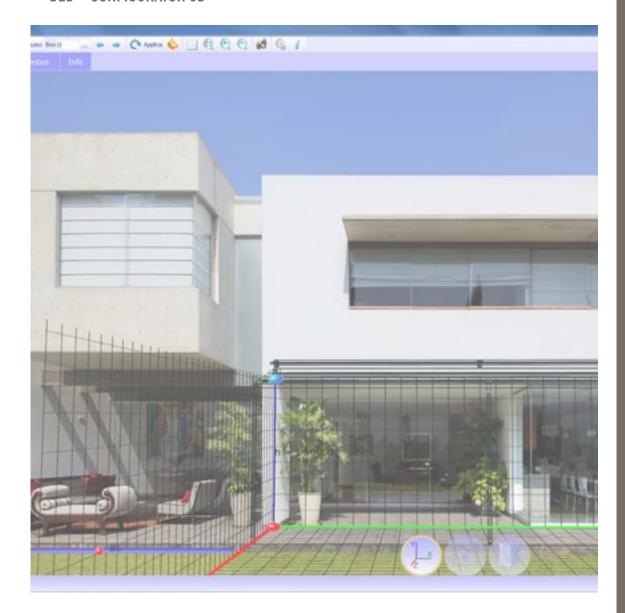




KE has adapted to the new ways of using the product by working on a digital showroom that is able to give the user a high-impact visual experience, a functional space where they can move around freely, receive detailed information on products with a simple click, and access content of interest quickly and intuitively. There is viewable content such as augmented reality and downloadable files such as data sheets, brochures and 3D models.




B2B - CONFIGURATOR 3D





The KE B2B order system is a simple and intuitive service for placing orders conveniently online. An attractive graphic design, numerous functionalities and an easy and intuitive use mode that allows to access in real time to all the information related to the history of the orders and to the processing of the current ones. With the Cad Lite 3D Configurator you can configure Gennius and Bioclimatica models thanks to a constantly updated online catalogue. Thanks to an easy-to-use interface, it also allows you to formulate a complete quote with minimal error.



SITO - BIM





Home 3: Ambienti

Ambienti

10 metro messone è creare nuovi spati oundoor da vivere in totate armonia. Grazie alle nostre coperture soleri e elle strutture per externi personalizzate, petrol arredore con stile il tuo terrezze, glardina, attica, me anche modulare... (1990) 13
















BIM technology improves the working method of designers and is now the main source of information for the realisation of a project. With BIM the model is generated in a "parametric 3D" from which a series of information such as 2D views, elevations, sections but also metric calculations and much more can be automatically derived. On the KE website you can find the BIM gallery of the main KE models, the certifications and all the useful technical documentation for each product:

www.keoutdoordesign.com









A GROUP, A VISION, A GROUP IN EVOLUTION

Since 1987, KE has been designing and manufacturing arm awnings, cassette awnings, drop awnings, canopies, shelters and is specialised in shading structures that enhance the liveability of outdoor spaces, up to the redesign and restyling of urban furniture. Both for the variety of the range and the depth of the configurations, KE is a manufacturing reality able to satisfy the most demanding requests the most demanding requirements of designers, architects, window and door manufacturers, upholsterers and outdoor professionals.



Improving the experience

With KE's professionalism and experience you can rely on quality products designed to enhance your customers' outdoor experience. With KE it will be easier to live the outdoor space in perfect harmony with the surrounding environment, widening the viewpoints and ensuring maximum comfort in all seasons.