




Retractable Awnings



ENJOY THE OUTDOORS!

Create an eye-catching look for your deck or patio while adding more living space to enjoy!

From full-featured, luxurious awnings to cost-conscience entry-level models, the KE family of retractable awnings has just what you're looking for. Providing on-demand solar protection, retractable awnings expand your home beyond its walls. With the touch of a button or turn of the crank, these awnings transform your deck or patio into an attractive and comfortable expanded living space.

KE Retractable awnings provide high grade UV protection, allowing everyone to enjoy the outdoors longer and more safely.

Qubica Flat, Bella Plus, Domina and Elite Plus awning have been awarded certification by the Florida Department of Business and Professional Regulation to comply with standard ASCE 7-16 (ASD) and Florida Building Code Seventh Edition. This provides additional assurance that KE awnings are of superior quality and durability to provide many years of enjoyment.

DESIGN & FUNCTIONALITY

Add Living Space to Your Deck or Patio by Creating the Perfect Outdoor Environment for Family and Friends to Enjoy



MAXIMUM MEASUREMENTS Max measurement up to 46' wide and up to 23' projection



FABRIC ROLLING KE designed and patented technology avoids folds and creases during the rolling process



OVERALL DIMENSIONS Elegant design reduces overall dimensions to produce an attractive profile, whether extended or retracted



AUTOMATION Available wind, rain and sun sensors allow for automation that helps to protect awnings against harmful weather



WIND RESISTANCE KE products are tested and rated to withstand windy conditions



RETRACTABLE ARMS Retractable arms are specifically designed for long service life



EASY INSTALLATION

KE awnings are easy to install with fastening systems designed for each kind of wall



FABRICS More than 500 fabrics to choose from in a wide variety of styles and colors



LED LIGHTING

Available to increase beauty, functionality, and use



Maximize your living space, get relief from the sun's harmful rays, reduce energy costs and create an elegant expression of your personal style.

Versatile and beautiful, KE awnings are custom-crafted and professionally installed to create a cool, natural extension to your home. Enjoy the Outdoors with KE.







SPECIFICATION CHART	QUBICA FLAT CASSETTE FOLDING ARM	BELLA PLUS CASSETTE FOLDING ARM
Width (1/4" increments)	7'4" - 23'	7'4" - 26'
Projection	5'3", 7'8", 8'6", 10'2", 11'9"	5'3", 7'8", 8'6", 10'2", 11'9", 13'5"
Arm type (belt or cable)	Belt arms	Belt arms
Cassette options	Full cassette	Full & Semi
Hood	Hood not needed with cassette option	Hood not needed with cassette option
Drop valance option	N/A	Motorized or manual available on full and semi-cassettes up to 19'10" max width and 11'9" max projection
Fabric selections	Acrylic fabrics	Acrylic fabrics
Complete fabric protection	Yes	Yes
Motorized or manual	Motorized only	Available as motor or manual
Roller tube size	80	80
Frame colors	White, Charcoal, Grey	White, Brown, Sand, Charcoal, Jet Black
Custom colors	N/A	Available up to 10' 2″ projection
Framework warranty	Limited Lifetime Warranty	Limited Lifetime Warranty
Roof mount	Yes, with headboard	Yes
Soffit mount	Yes	Yes
Wall mount	Yes	Yes
On top of existing structure	N/A	N/A
Available Options	2-Tone Color Scheme, Aki Arm, LED Lighting, Home Automation	Full or Semi-cassette, Drop Valance, LED, Home Automation

DOMINA CASSETTE FOLDING ARM	TRIUMPH OPEN ROLLER FOLDING ARM	ELITE PLUS OPEN ROLLER FOLDING ARM	REGAL OPEN ROLLER FOLDING ARM
6'5" - 20'	15'9" - 30'	3'8" - 46'	6'1" - 23'
5'3", 7'8", 8'6", 10'2", 11'9"	13'5", 14'3", 15'1", 15'11"	5'3", 7'8", 8'6", 10'2", 11'9", 13'6"	5′3″, 7′8″, 8′6″, 10′2″, 11′2″
Belt arms	Belt arms	Belt arms	Cable arms
Full cassette	N/A	N/A	N/A
Hood not needed with cassette option	Recommended for protection of motor and warranty	Recommended for protection of motor and warranty	Recommended for protection of motor and warranty
N/A	Motorized or manual available up to 24' width and 15'1" projection	Motorized or manual available up to 24' width and 11'9" projection	N/A
Acrylic fabrics	Acrylic fabrics	Acrylic fabrics	Acrylic fabrics
Yes	No	No	No
Available as motor or manual	Motorized only	Available as motor or manual	Available as motor or manual
80	85	80	70
White, Brown, Sand, Charcoal, Jet Black	White, Sand, Charcoal	White, Brown, Sand, Charcoal, Jet Black	White, Sand
N/A	N/A	Yes	N/A
Limited Lifetime Warranty	Limited Lifetime Warranty	Limited Lifetime Warranty	8 year warranty
Yes	Yes	Yes (not recommended with R-Pitch option)	Yes
Yes	Yes (hood N/A with soffit mount)	Yes (hood N/A with soffit mount)	Yes (hood N/A with soffit mount)
Yes	Yes	Yes	Yes
N/A	N/A	N/A	N/A
LED Lighting, Home Automation	Drop Valance Home Automation	Drop Valance LED Lighting Home Automation	Home Automation

SPECIFICATION CHART	SPACE TENSION SHADE SYSTEM	SPACE WALL TENSION SHADE SYSTEM	HYDRA TENSION SHADE SYSTEM	HYDRA WALL TENSION SHADE SYSTEM
Width (1/4" increments)	5' - 23'	5' - 23'	6' 8" - 19'8"	6' 8" - 19'8"
Projection	5' - 23'	5' - 18'	20" - 16'	20" - 16'
Arm type	Gas pistons guide rails	Gas pistons guide rails	Spring tensioned guide rails	Spring tensioned guide rails
Cassette options	Full	Full	Full	Full
Hood	Not needed with cassette option	Not needed with cassette option	Included	Included
Drop valance option	N/A	N/A	N/A	Yes
Fabric selections	Acrylic fabrics	Acrylic fabrics	Acrylic or Soltis 92	Acrylic or Soltis 92
Complete fabric protection	Yes	Yes	Yes	Yes
Operation	Motorized only. Fabric locking option available	Motorized only. Fabric locking option available	Motorized	Motorized
Roller tube size	80mm	80mm	110mm	110mm
Frame colors	White, Charcoal	White, Charcoal	White, Charcoal	White, Charcoal
Custom colors	N/A	N/A	N/A	N/A
Framework warranty	*Limited Lifetime Warranty *(gas pistons 2 yr warranty)	*Limited Lifetime Warranty *(gas pistons 2 yr warranty)	5 year Warranty	5 year Warranty
Roof mount	N/A	Yes, when used with header board	N/A	Yes
Soffit mount	N/A	Yes	N/A	Yes
Wall mount	N/A	Yes	N/A	Yes
On top of existing structure or pergola	Yes	N/A	Yes	N/A

SPECIFICATION CHART	PINNACLE ONE TENSION SHADE SYSTEM	PINNACLE TWO TENSION SHADE SYSTEM	TOPAZ DROP ARM WINDOW AWNING	ONYX DROP ARM WINDOW AWNING
Width (1/4" increments)	3′ - 16′ per module (max 48′ width)	3′ - 16′ per module (max 48′ width)	3' - 16'	3' - 40'
Projection	3′ - 16′	3' - 16'	2'2", 2'7", 3'3", 3'11", 4'7", 5'3", 5'11"	2'2", 2'7", 3'3", 3'11", 4'7", 5'3", 5'11"
Arm type	Spring/cord tensioned guide rails	Spring/cord tensioned guide rails	Spring loaded arms	Spring loaded arms
Cassette options	Full	Full	Full	N/A
Hood	Not needed with cassette option	Not needed with cassette option	Not needed with cassette option	Recommended to protect motor and warranty
Drop valance option	Available with optional drop screen	N/A	N/A	N/A
Fabric selections	Acrylic or screen	Acrylic or screen	Acrylic fabrics	Acrylic fabrics
Complete fabric protection	Yes	Yes	Yes	N/A
Operation	Motorized only	Motorized only	Available as motor or manual	Available as motor or manual
Roller tube size	80mm	80mm	70mm	70mm
Frame colors	White, Brown, Sand, Charcoal	White, Brown, Sand, Charcoal	White, Brown, Sand	White, Brown, Sand
Custom colors	N/A	N/A	N/A	N/A
Framework warranty	5 year warranty	5 year warranty	5 year warranty	5 year warranty
Roof mount	Yes	N/A	N/A	N/A
Soffit mount	N/A	N/A	Yes	Yes
Wall mount	Yes	N/A	Yes	Yes
On top of existing structure or pergola	N/A	Yes	N/A	N/A





STANDARD FRAME Colors



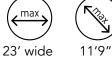
Custom Frame Colors are available upon request on select units. Standard Frame Colors where applicable.

*Jet Black is available only on Domina, Bella Plus, and Elite Plus













Γ

Learn More

LED

Color Combinations

Qubica is available in any combination of White, Charcoal or Grey.

,			
White / Charcoal	White / White	WHITE	
Charcoal/ White	Charcoal / Charcoal	CHARCOAL	
Charcoal / Grey	Grey / Grey	GREY	
	White / Charcoal	White / Charcoal White / White White / White White / White Charcoal/White Charcoal / Charcoal	White / Charcoal White White White White White Charcoal Charcoal Charcoal Charcoal Charcoal Charcoal Charcoal

Qubica. The luxurious retractable awning designed to be beautiful, always.

Qubica combines the very best of functionality and style. Hardware and fasteners are hidden from view to create a smooth, finished appearance. Standard arms include integrated LED lights to create a warm, inviting space to enjoy long after dark, or to brighten a cloudy day.

Elegant and sophisticated even when closed, Qubica offers ultimate outdoor luxury.



Standard Arm with LED Lighting



Optional Aki Arm with LED Lights and Hidden Fasteners

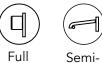




Qubica Flat has been tested and certified by the **Florida Department of Business and Professional Regulation** to comply with standard ASCE 7-16 (ASD) and Florida Building Code Seventh Edition (2020).

Standard ASCE/SEI 7 is an integral part of building codes in the United States and is adopted by reference into the International Building Code, the International Existing Building Code, the International Residential Code, and the NFPA 5000 Building Construction and Safety Code.













LED



Home Automation Lighting

Learn More

CASSETTE OPTIONS





Semi Cassette Drop Valance



Full Cassette

Full Cassette Drop Valance





Bella Plus is beautiful retractable awning that is available with either full cassette or semi cassette and includes a bottom cover to help protect fabric from the elements.

Bella Plus features an expanded projection range up to 13' 5" and can be configured with either a manual or motorized drop valance for additional protection from low-angle bright sun (on models up to 11' 9" projection). Bella Plus has a versatile design that allows mounting to wall, soffit or roof and has an appealing design even when closed.

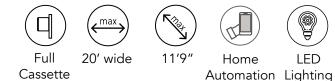


Full Cassette, Closed

Bella Plus has been tested and certified by the Florida Department of Business and Professional Regulation to comply with standard ASCE 7-16 (ASD) and Florida Building Code Seventh Edition (2020).

Standard ASCE/SEI 7 is an integral part of building codes in the United States and is adopted by reference into the International Building Code, the International Existing Building Code, the International Residential Code, and the NFPA 5000 Building Construction and Safety Code.







Automation Lighting




WHITE

CHARCOAL

BROWN

SAND

JET BLACK (gloss)

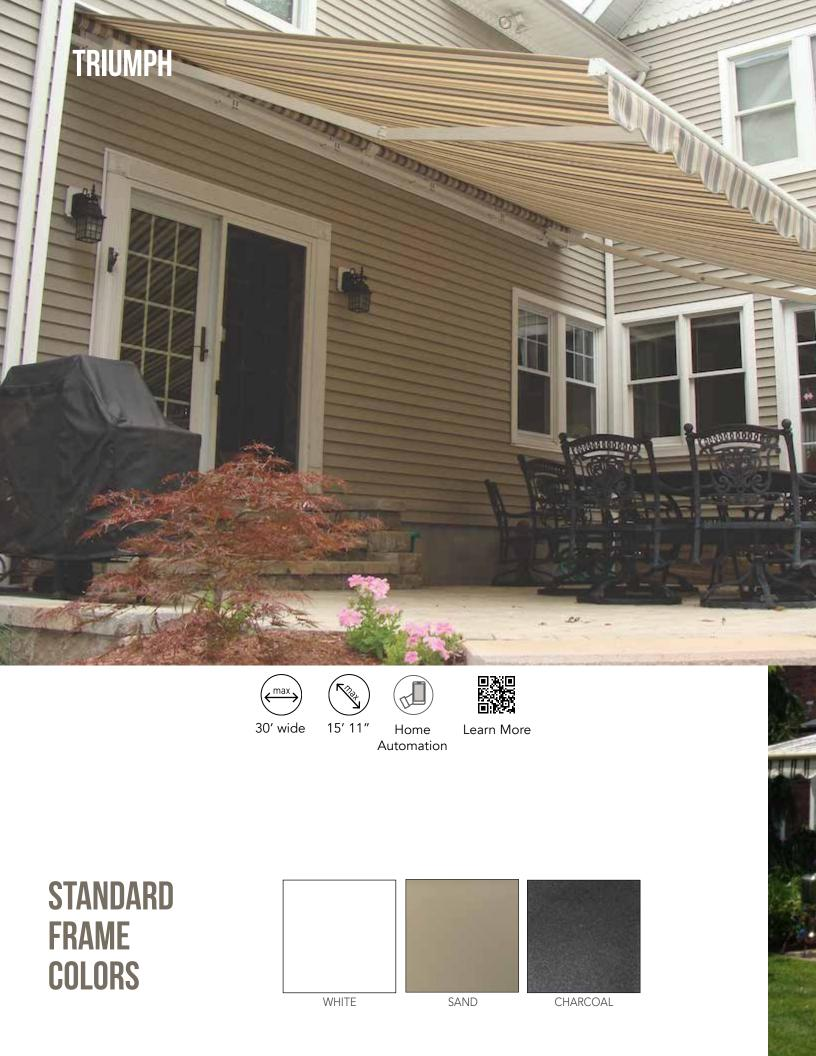


Domina is a modern, lightweight full cassette retractable awning that mounts easily on a wall, soffit or roof. It's design combines classical style with advanced technology.

Easy to install and easy to adjust the pitch, Domina is a sleek, beautiful and functional addition to any outdoor living space. Domina is available in motorized or manual configurations and LED lights are available on all projections.

Domina has been tested and certified by the **Florida Department of Business and Professional Regulation** to comply with standard ASCE 7-16 (ASD) and Florida Building Code Seventh Edition (2020).

Standard ASCE/SEI 7 is an integral part of building codes in the United States and is adopted by reference into the International Building Code, the International Existing Building Code, the International Residential Code, and the NFPA 5000 Building Construction and Safety Code.



Triumph is the **largest** KE retractable awning, with projections up to 15' 11". This awning can create up to **480 sq.ft.** of cool shade.

Available in motorized configuration only, Triumph is designed for durability and maintenance-free operation. All sizes include belt operated arms and the finest components available in the industry.

There are more than 500 fabrics to choose from and optional motorized or manual drop valances are available up to 24' wide with a projection up to 15' 1".







Elite Plus is the most versatile retractable awning in the KE lineup. A highly practical, premium solution for your home or business that is designed to last a lifetime.

The optional "R-Pitch" adjustable shoulder helps to fine-tune your preferred shade for protection from low sun angles such as late day sun, all year long.

Elite Plus features

- Cross-arm technology allows for minimum 3' 8" width.
- Available in motorized or manual configurations.
- Optional motorized or manual drop valance available up to 24' width and projection up to 11'9".
- More than 500 fabrics to choose from and LED lights are available on all projections.





Cross Arm



JET BLACK

(gloss)

SAND



Elite Plus has been tested and certified by the **Florida Department of Business and Professional Regulation** to comply with standard ASCE 7-16 (ASD) and Florida Building Code Seventh Edition (2020).

BROWN

CHARCOAL


WHITE

Standard ASCE/SEI 7 is an integral part of building codes in the United States and is adopted by reference into the International Building Code, the International Existing Building Code, the International Residential Code, and the NFPA 5000 Building Construction and Safety Code.



The KE Regal retractable awning offers style, functionality and value. Regal is our most competitively priced custom shading system. An excellent choice to add beauty, dimension and detail to any part of your home, Regal's classic design is available in two standard frame colors - white and sand.

With a custom width up to 23' wide and a maximum projection of 11'2", Regal provides the shade you need wherever it's needed - a doorway, patio, balcony or picture window. With Regal, there is no need to sacrifice our most popular features.



Even when retracted, Regal adds a touch of sophistication and curb appeal to any home.

Available in motorized or manual configuration, Regal is constructed of strong, lightweight aluminum for durability.

Reduces sun glare to provide a more pleasant indoor environment.

Minimizes solar heat build-up, which helps to reduce home cooling costs.

Regal can be mounted on a wall, roof or soffit and comes with an 8-year frame warranty.

There are more than 500 fabrics to choose from.









Learn More


23' wide

Home Automation



Shown with Optional Hood





WHITE

SAND



Space is an elegant and modern tension roll-up shade system that mounts onto an existing substructure such as a veranda or pergola.

Easy to install and equipped with a full cassette, Space is characterized by adjustable width guide rails that can be moved inward by as much as 1'8". The fabric roll-up system is tensioned by gas piston struts and cables for optimal performance on a custom size maximum projection up to 23' and a maximum width of 23'.

Space is available with strip LED lights, transformer (included) and 24V DC Receiver (optional). An optional fabric locking system keeps fabric tight for a neater appearance and improved performance.

STANDARD FRAME COLORS



23



23' wide

Home Automation





WHITE



Space Wall is an elegant and modern tension roll-up shade system designed to mount to a wall, soffit, or roof with supporting leg posts.

Easy to install and equipped with a full cassette, Space is characterized by adjustable width guide rails that can be moved inward by as much as 1'8". The fabric roll-up system is tensioned by gas piston struts and cables for optimal performance on a custom size maximum projection up to 18' and a maximum width of 23'.

Space is available with strip LED lights, transformer (included) and 24V DC Receiver (optional). An optional fabric locking system keeps fabric tight for a neater appearance and improved performance.

SPACE Wall

STANDARD FRAME COLORS



23' wide

18

Home Automation Learn More



WHITE

CHARCOAL





Hydra is tension shading system that combines the flexibility of a retractable roof with the versatility to be mounted on top of any existing structure.

Available with either acrylic fabric or screen mesh, Hydra not only provides shade on demand, but also provides protection from light rain with its built-in water management system.

LED strip lighting is available. Hydra is offered in white or charcoal frame color.



Hydra Wall is an elegant and modern looking tension roll-up shade system that offers the versatility of either acrylic fabric or screen mesh. Designed to mount to a wall with two front legs, Hydra offers protection from light rain as well as sun.

Easy to install and equipped with a full cassette and hood. Optional leg extensions are available to raise the height of the front bar and also to have greater control over the final installed pitch.

Gables and LED lighting options are available with Hydra Wall.

STANDARD FRAME COLORS

HYDRA

WALL













Learn More

16' wide per unit Home Automation







WHITE

CHARCOAL

BROWN

SAND

The Pinnacle One tension roll-up shade system with full cassette creates a pergola post setup with direct attachment of the cassette to the building structure.

With spring/cord fabric tensioning, the maximum width and projection is 16' x 16' in a single module. Additional modules can expand the configuration to a maximum overall width of 48' width with dual track guide rails between modules attached to a single shared post column.

Drop screens can be added to the front side of the unit to provide protection from low sun angles.






Available with drop screens as shown below.



PINNACLE Two








16' wide per unit

Learn More Home Automation

STANDARD FRAME **COLORS**





Pinnacle Two can be mounted on an existing pergola or other suitable structure. Constructed with the same engineering features as Pinnacle One, but without the front leg posts, Pinnacle Two mounts easily to the sub-structure with available variable height and sideto-side mounting brackets.

With spring/cord fabric tensioning, the maximum width and projection is 16' x 16' per single module. Additional modules can expand the configuration to a maximum overall width of 48' with dual track guide rails between modules.

Optional wall brackets are available for backside cassette mounting when top mounting is not feasible. In this configuration, the front side of the guide rail needs to be attached to the structure with a top mounting bracket.





TOPAZ

This retractable drop-arm window awning in a cassette is perfect for windows up to 16' wide.

The spring-loaded arm tension guarantees a taut fabric cover that can be dropped to a 160 degree position, just short of totally vertical, while still allowing some light to enter. The sleek design of the front rail fits flush against the cassette housing that contains the fabric roller for a more attractive and compact appearance when the unit is retracted.











Home Automation



e Learn More tion



This open roller drop-arm window awning is available in greater widths, up to 40' with additional arms for support.

The spring-loaded arm tension guarantees a taut fabric cover that can be dropped to a 160 degree position, just short of totally vertical, while still allowing light in from the sides. An optional hood with side covers is available for protection of the open fabric roller and for a beautiful, finished appearance.








Learn More


ONYX

40' wide 5' 11"



Home

INTEGRATED LED LIGHTING FOR RETRACTABLE AWNINGS





Standard Arm with Integrated LED



Somfy LED 24v DC Controller



LED Dimmer with Remote

Pre-assembled LED Arms

These retractable awning arms include factory-installed, integrated LEDs that provide a sleek, clean appearance and help speed assembly of the unit. The soft LED light provides an enjoyable ambiance to enhance outdoor living with switch-controlled, non-dimmable LEDs. Pre-assembled LED Arms are available on Qubica, Bella Plus, Domina and Elite Plus awnings, in all sizes.

Somfy's new LED Controller adds dimmable functionality to pre-assembled LED arms and can control up to 2 pairs of retractable arms per controller.

Pre-assembled LED Strips

Factory-installed integrated LEDs make these optional light strips quick and easy to install to add practical beauty to any KE shading system.

Adding weather sensors to your retractable awning helps to protect your investment and provides peace of mind when you're away from your awning.

Wind sensor systems can automatically retract your awning when high winds are detected, preventing damage to the awning.

Enjoy the outdoors while protecting yourself from the sun by equipping your awning with a sun sensor so that it opens automatically.



A Somfy wire-free motion sensor can automatically close the awning to help protect your awning from damage caused by high winds.

The Ondeis® WireFree RTS Rain and Sun Sensor is a solarpowered combined rain and sun sensor. Completely wireless, it uses optical rain-sensing technology to measure rainfall and sends an wireless command to close the awning when rainfall exceeds the user-selected threshold. The sun-level sensor sends a command when sunlight exceeds the user-selected threshold.





Transform your experience with Somfy motorized solutions that maximize benefits such as energy savings, privacy, comfort and convenience.

Somfy myLink puts you in control, so you can operate your motorized shades, blinds, awnings and screens with your favorite mobile device, whether you're home or not.



SOMFY Mylink WIFI



Find more at Somfysytems.com

AWNING FABRIC OPTIONS

The Benefits of Acrylic, Screen, or Clear Vinyl

Whichever product you choose, you can be assured that your new Retractable Awning will provide years of worry-free enjoyment.

All our acrylics are first grade fabrics, inspected to ensure your satisfaction, and are suitable for all types of awnings.

We offer a wide selection of colors and patterns from around the world, allowing you to bring those styles to life at your home to expand your outdoor living spaces.

Our premier line fabric collection features unique styles from the European design collections of Sattler and Para along with North America's best-selling outdoor use acrylic, Sunbrella.

Fabric Collection features at a glance:

- 100% Solution-Dyed Acrylic
- Water Repellent & Mildew Resistant
- Sewn with Gore Tenara Thread
- 10 year Limited Warranty: Sattler, Para Tempotest, Sunbrella
- 5 year Limited Warranty: Dickson
- International Trend Setting Fabrics
- Easy Clean Finish
- Energy Savings
- High TEX Quality









Visit Sattler

Visit Sunbrella

Visit Para Tempotest

Visit Dickson





KE USA, Inc.

445 Bellvale Road Chester, NY 10918 888-387-2765 845-610-1100

KE USA, Inc. California Division

22220 Opportunity Way, Suite 104 Riverside, CA 92518 844-387-2765

KE USA, Inc. Commercial Division

38 Pond Lane, Suite B Middlebury, VT 05753 802-388-7309



www.keoutdoordesign.us

